



# **ARC and ERGOact** Unique in their class

# The new ARC generation

The innovative HF surgery system



### Dialogue-guided operating concept

Performance at the touch of a finger for optimum overview in the operating theatre. All important information can be read at a glance from the touchscreen.



### **User-oriented**

Direct display of all plugged in instruments in the adaptive display. COMFORT function for automatic instrument recognition and monitoring of the usage cycles.

ARC Type II with ERGOact





### Individually configurable

Preconfigured default values and indication-oriented setting options can be selected quickly and easily.



Depending on the indication, there is a choice of different tip inserts.



#### Economic

The socket configuration can be selected to fit your needs. In total, there are 6 different configurations to meet the various surgical requirements.



### **Highlight PREPARATION MODES:**

An extension to the range of coagulations modes. DISSECT for precise dissection.



### **NEW: DISSECT**

Effective haemostasis. Rapid coagulation with distinct dissection effect.



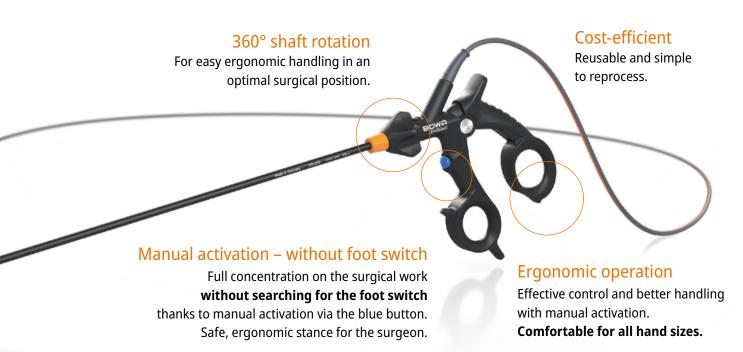
### **FORCED MIX**

Medium haemostasis. Rapid coagulation with balanced dissection effect.



In the operating theatre, your hands are the most important and effective tool. With ERGOact, the first manually activated bipolar coagulation instrument, you operate **without** a foot switch for the first time in this instrument class.

### For more safety, control and comfort





### **FORCED**

Coagulation with tissue contact. Rapid coagulation with reduced dissection effect.



#### ARC makes users' lives easier:

- The new ARC generation is suitable for all surgical applications.
- The adaptive presentation on the display provides a quick overview.
- The device recognises the instrument plugged in and when used with COMFORT cables, automatically selects the appropriate settings.
- The indication-specific programmes can be stored.

### Intuitive operation:

- Customised settings are quickly accessible.
- Simple user guidance via the familiar touch control.

# Adaptive user interface

With the adaptive display, you only see the key information displayed.

This prevents incorrect settings and allows you to fully concentrate on your work in the operating theatre. For optimum overview and high patient safety.

Simply plug in the instrument(s) and start.





ARC type V



### Intuitive HIGHLIGHT – WIZARD for user guidance

The dialogue-guided ARC operating concept avoids incorrect settings. Effects, modes and individual setting options can be selected and adjusted simply at the touch of a finger.



### Adaptive display with dialogue-guided configuration

The display changes automatically depending on the number of instruments. For optimum legibility and clarity in the operating theatre.



### Individually storable configurations

Personal application settings or application modes can be saved and easily retrieved at any time.



### **BUNDLES for LAPAROSCOPY**



### **GYNAECOLOGY**

For laparoscopic indications such as supracervical hysterectomy, total hysterectomy, endometriosis.

- ARC generator
- ERGOact
- MetraLoop
- Monopolar hooks
- Bipolar scissors
- Neutral electrodes



### **GENERAL/UROLOGY**

For indications such as Roux-en-Y gastric bypass, appendectomy, sigmoid resection, cholecystectomy and for urology.

- ARC generator
- ERGOact
- Monopolar hooks
- Bipolar scissors
- Neutral electrodes



ARC and instruments for open surgery

Exemplary configuration for the combination of HF generator and instruments for open surgery.



# 220-935 CE BOWA

#### **Standard handles with electrodes**

Reusable or disposable handles available.



### **Bipolar scissors**

Such as Metzenbaum, Mayo and Stevens



#### **Bipolar forceps**

Straight, angled and bayonet versions

# BOWA MEDICAL – added benefit of a systematic approach

As a company specialising in energy-based surgery, we offer complete systems for HF surgery and supplementary individual products.

## **ARC and SHE SHA**

# Smoke evacuation system



### **ARC TYPE II**

HF generator





Can be combined with BOWA MEDICAL SHE SHA smoke evacuation system for open surgical applications.

Combats the health hazards posed by surgical smoke gases.

For clean air in the operating theatre

(99.999% filtration efficiency).



SHE SHA smoke evacuation system

Effective protection against surgical smoke.



We are there for you.

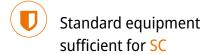
✓ Global service network





Easy reading of the event log for service purposes

Easy backup of device settings via USB



More information: www.bowa-service.com



Knowledge put in a nutshell.

Available online at any time











More information: www.bowa-academy.com

# **HIGHLIGHTS** of ARC generators



# Bipolar manual activation with ERGOact

Together with the ARC generator, ERGOact enables the reusable laparoscopic instrument to be activated without a foot switch.



#### Dissection modes

Reduced bleeding and separation of the tissue layers with low energy input.



### WIZARD for user guidance

A dialogue-guided configuration wizard helps to create and configure the ARC.



#### **ZAP** function

5 pre-settings/sub-programmes can be called up from the sterile area. Autonomous, quick adjustment by the operator.



### **COMFORT** system

Process reliability in the operating theatre thanks to automatic instrument recognition and monitoring of usage cycles.



#### ARC CONTROL and CCS

The new processor technology is future-proof and ensures fast control thanks to ARC CONTROL regulation and CCS (CUTControlSystem).



### Other highlights:

- Programme memory for 300 discipline-specific device settings
- EASY (neutral electrode monitoring)
- Adaptive 7" high-resolution colour touch display (1280x800 pixels, 24 bit colour depth, 16.7 million colours)
- 25 system languages
- Auto-start and auto-stop

### **TECHNICAL DETAILS**

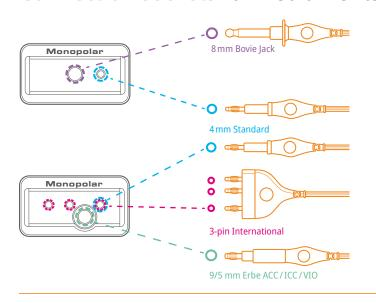
Type of insulation / classification	
Protection class according to EN 60601-1	I
Type of applied part (EN 60601-1)	CF
CE according to 2017/745 EU (MDR)	CE 0123

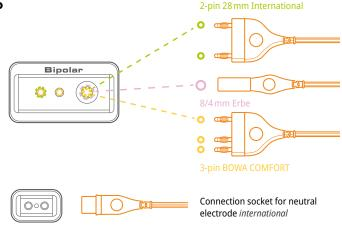
Key data	
Max. MONOPOLAR power	400 W (at 200 $\Omega$ )
Max. BIPOLAR power	200 W (at 75 Ω)
Output frequency	350 KHz

Mains input		220-240 V / 100-127 V
Min. power input		min. 1W/4VA
Max. power input	(at 400 W)	max. 710 W / 1090 VA
Mains frequency		50/60 Hz
Mains current	max. 5 A @ 230 V   max. 7 A @ 123	7V   max. 9A @ 100 V
Power fuse		2 x T 10 AH 250 V
Dimonoione		Wainlate
Dimensions:		Weight:
430 x 140 x 470 mn	า	9.6 kg (net)

# BOWA ARC a systematic approach to electrosurgery

### Connection sockets for instruments



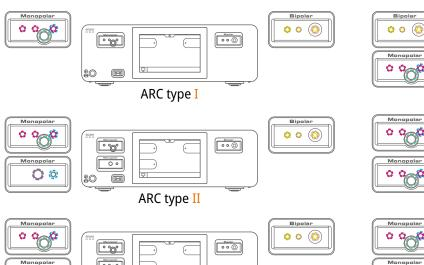


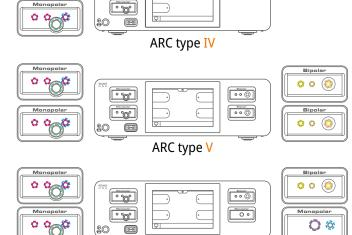
### Overview types of socket configurations

### **REF** 900-600

0 0 (i)

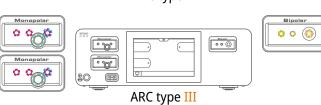
000





ARC type IX

000



## Recommended basic accessories

### Foot switch

**Double-pedal foot switch** with bar

901-032 **Double-pedal foot switch** 

**Double-pedal foot switch** 

Single-pedal foot switch

901-021 901-022 901-011







#### **BOWA MEDICAL**

BOWA-electronic GmbH & Co. KG

Heinrich-Hertz-Strasse 4–10 72810 Gomaringen, Germany

Phone +49 7072 6002-0

bowa-medical.com info@bowa-medical.com

BOWA-BRO-12636-ARC-20210608-EN Printed in Gerr



## BOWA ARC – Red Dot winner 2020

reddot winner 2020

The latest surgical energy system for HF surgery from BOWA has an impressively compact and flat design and flexible configuration – depending on the desired number of sockets.

Nominated for the UX Design Award



nominated 2020

# ARC – ready for the future

Contact your authorised BOWA medical device consultant now.

support@bowa-medical.com

